

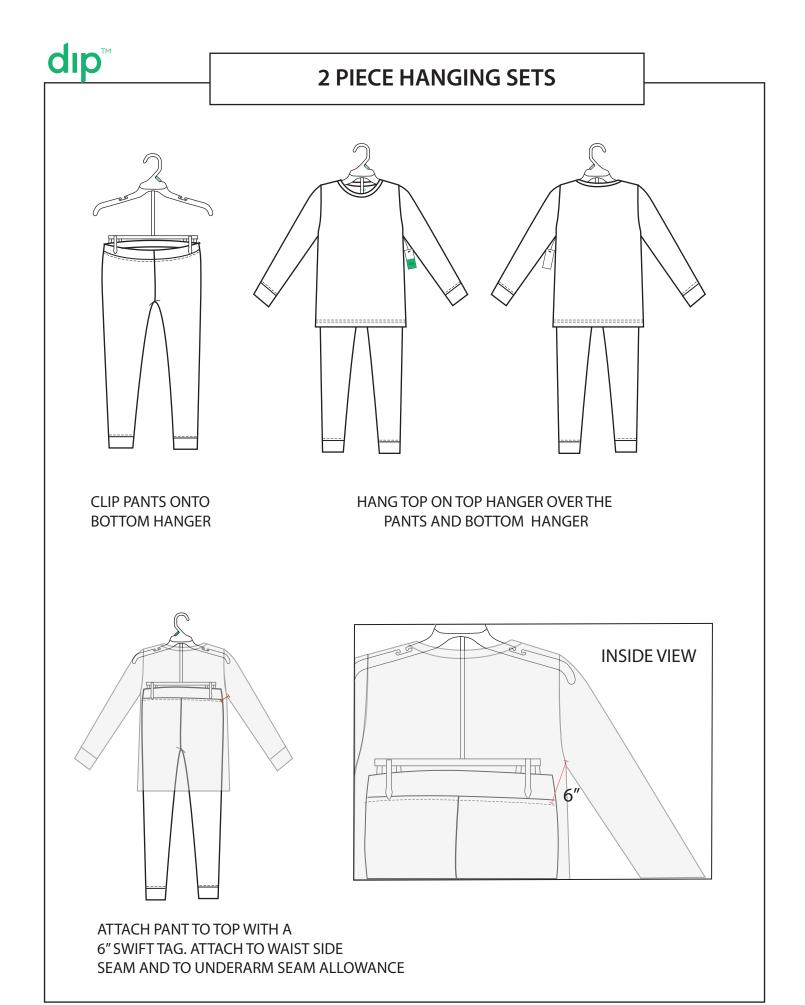
HANGING, FOLDING & PACKING GUIDE

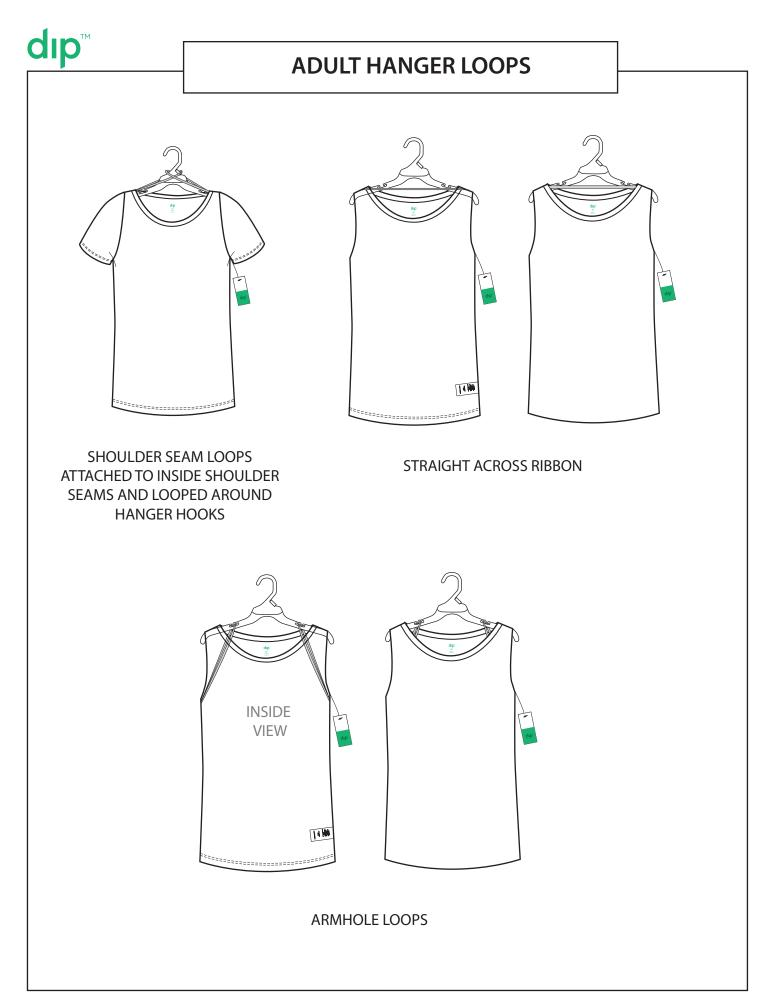
VERSION 3.1 MAY 2, 2018

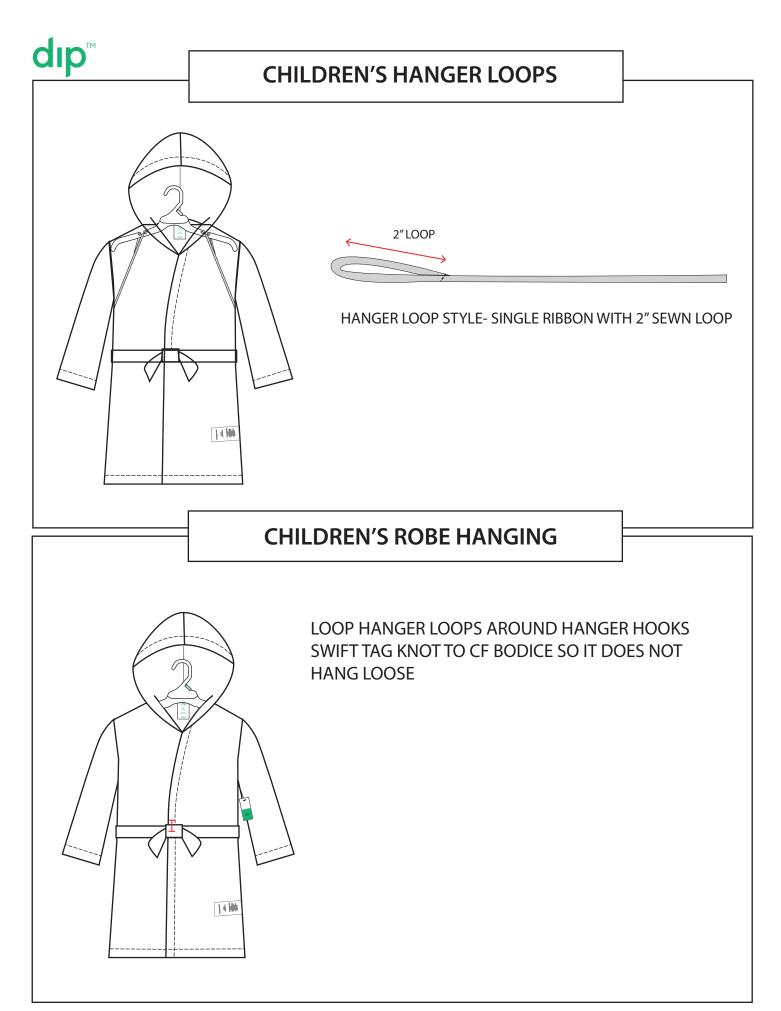


TABLE OF CONTENTS VERSION 3.1

2 PIECE HANGING SETS	2
ADULT HANGER LOOPS	3
CHILDREN'S HANGER LOOPS	4
CHILDREN'S ROBE HANGING	-
HANGING STYLES- PACKING	5-8
FOLDED TOPS & SWEATERS	9
FOLDED BOTTOMS	10
FOLDED HOODIES	
FOLDED ONESIES/BODYSUITS	12
FOLDING DIMENSIONS- BABY	13
FOLDING DIMENSIONS-TODDLER	14
FOLDING DIMENSIONS- ADULTS	
SCARF FOLDING	17
TISSUE PAPER ADDITION REQUIREMENTS	18
POLYBAG WARNING REQUIREMENTS	19
PRE-PACK/STORE PACK CARTON PACKING	20
STANDARD CARTON PACKING	21



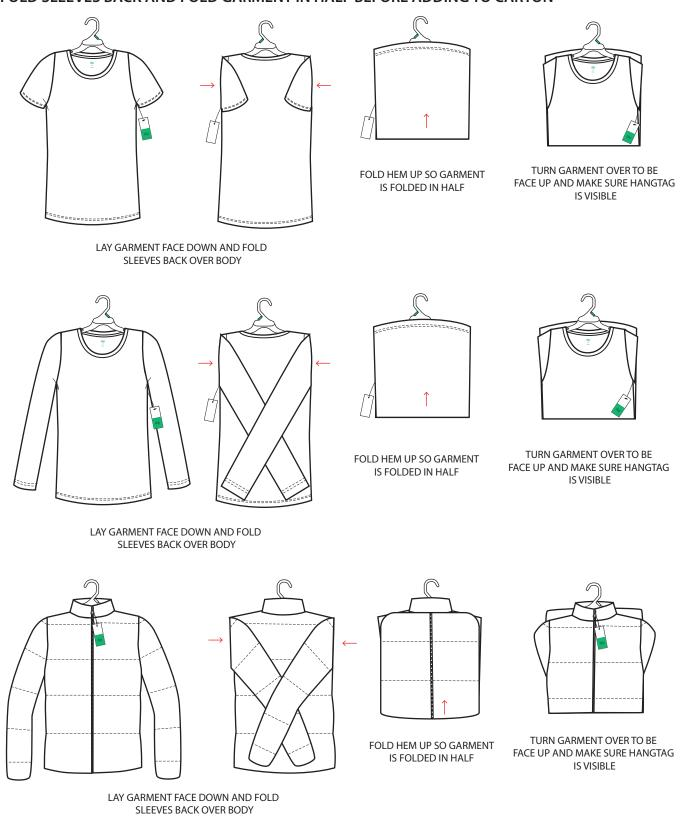






TEES, TANKS, SHIRTS, SWEATERS & JACKETS

FOLD SLEEVES BACK AND FOLD GARMENT IN HALF BEFORE ADDING TO CARTON




dıp™

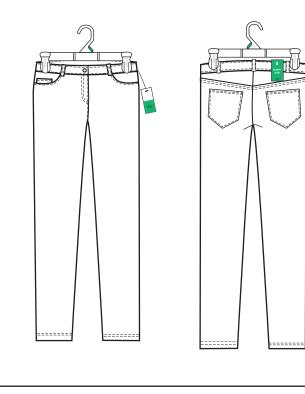
HANGING STYLES- PACKING

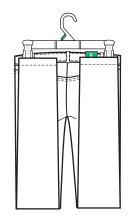
DRESSES

FOLD GARMENT IN HALF BEFORE ADDING TO CARTON



PANTS FOLD GARMENT IN HALF BEFORE ADDING TO CARTON





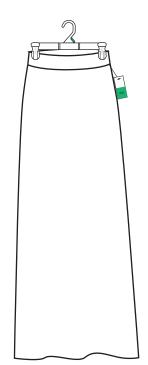


dıp™


HANGING STYLES- PACKING

SKIRTS

FOLD GARMENT IN HALF BEFORE ADDING TO CARTON







SHORT SHORTS

LAY FLAT IN CARTON

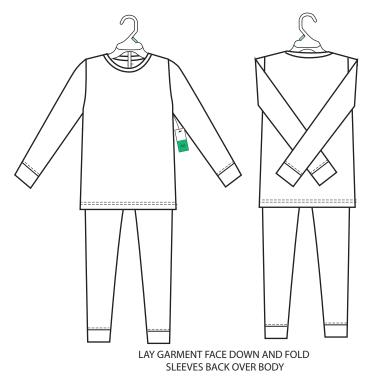


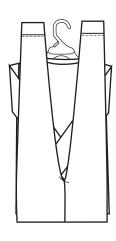


HANGING STYLES- PACKING

2 PIECE SETS

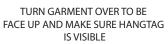
FOLD SLEEVES BACK AND FOLD GARMENT IN HALF BEFORE ADDING TO CARTON





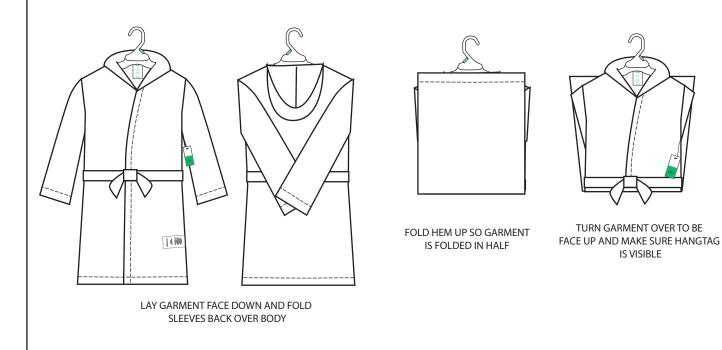



FOLD PANT UP SO GARMENT IS FOLDED IN HALF



ROBES

FOLD SLEEVES BACK AND FOLD GARMENT IN HALF BEFORE ADDING TO CARTON

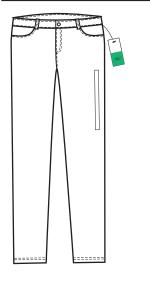


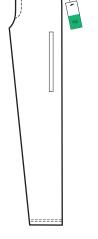




FOLDED BOTTOMS

FULL LENGTH & CROPPED STYLES





ADD SIZE STICKER TO FRONT OF LEG, IF REQUIRED FOLD GARMENT IN HALF AT RISE



TURN GARMENT OVER AND FOLD LEG UP 1/3 OF THE WAY



FOLD LEG REMAINING

1/3 OF THE WAY TO

MEET WAISTBAND

TURN GARMENT OVER, MAKE SURE HANG TAG IS VISIBLE

SHORT INSEAM STYLES



ADD SIZE STICKER TO FRONT OF LEG, IF INSEAM IS SHORTER THAN STICKER YOU MUST TRIM STICKER AT HEM

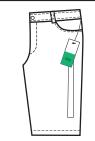


FOLD GARMENT IN HALF AT RISE

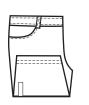
MID-THIGH & KNEE LENGTH INSEAM STYLES



ADD SIZE STICKER TO FRONT OF LEG, IF REQUIRED




FOLD GARMENT IN HALF AT RISE





TURN GARMENT OVER, MAKE SURE HANG TAG IS VISIBLE

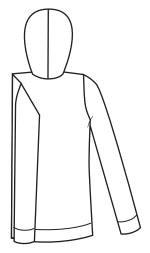
STACKED VIEW



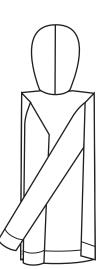
MAKE SURE STICKERS ARE VISIBLE WHEN STACKED

dıp™ **FOLDED HOODIES**

ADD SIZE STICKER TO FRONT OF GARMENT, IF REQUIRED



FOLD SLEEVE DOWN

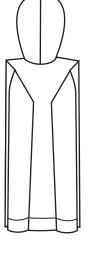


FOLD BODICE AND SLEEVE


BACK OVER BODY

LAY GARMENT FACE DOWN

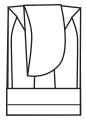
FOLD BODICE SIDE AND SLEEVE BACK OVER BODY

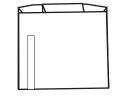


FOLD SLEEVE DOWN



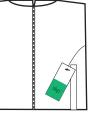
FOLD HOOD BACK OVER BACK BODICE






FOLD HEM UP

FOLD BOTTOM FOLDED EDGE UP TO MEET BACK NECK



TURN GARMENT TO BE FACE UP. MAKE SURE HANGTAG IS VISIBLE

STACKED VIEW



MAKE SURE STICKERS ARE VISIBLE WHEN STACKED



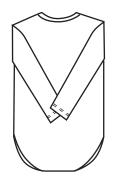
FOLDED ONESIE/BODYSUITS



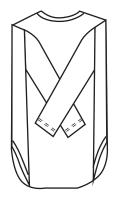
ADD SIZE STICKER TO FRONT OF GARMENT, IF REQUIRED



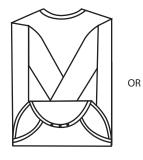
LAY GARMENT FACE DOWN



FOLD SLEEVE BACK OVER BODICE



IF BODY WIDTH EXCEEDS FOLDED WIDTH DIMENSIONS, FOLD SIDES BACK OVER BODY






FOLD CROTCH BACK OVER BODY TO MEET REDUIRED FOLDED LENGTH DIMENSION

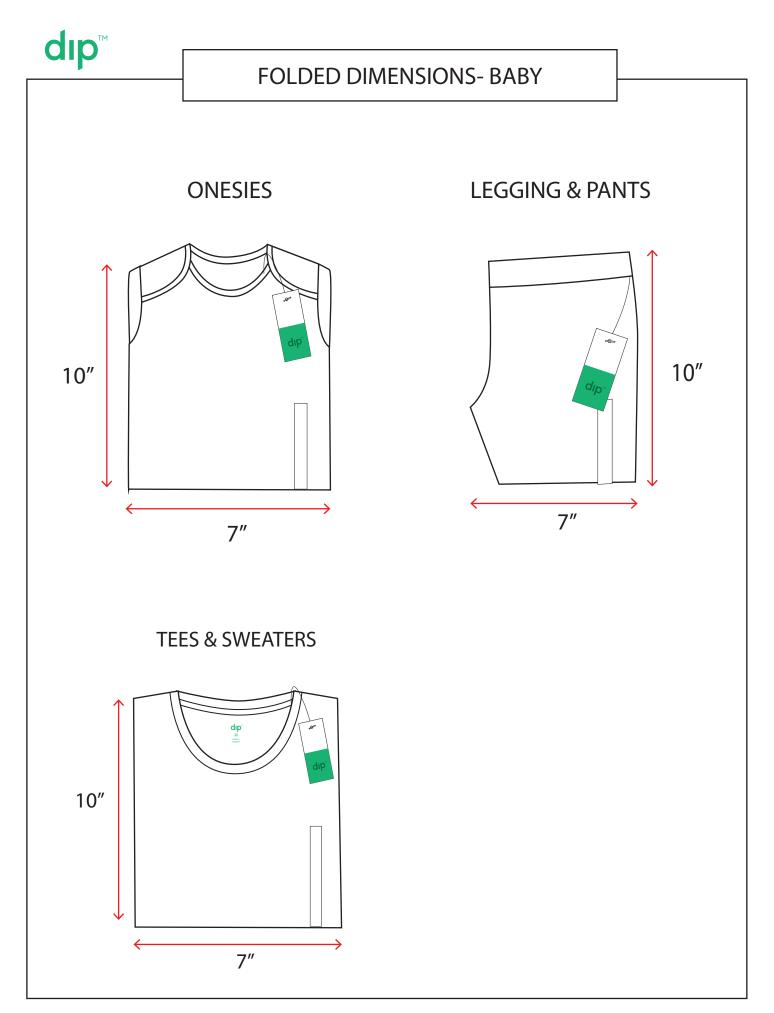


TURN GARMENT TO BE FACE UP. MAKE SURE HANGTAG IS VISIBLE

STACKED VIEW

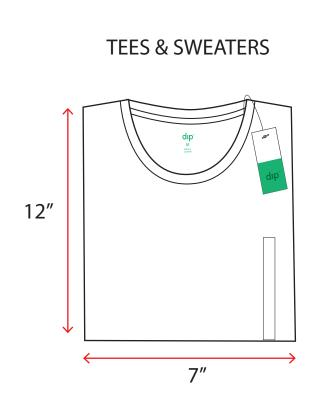


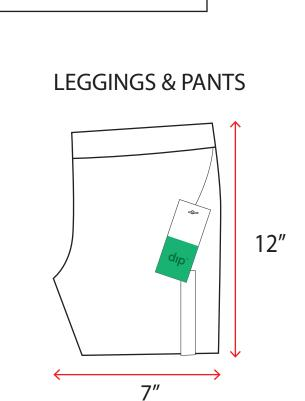
MAKE SURE STICKERS ARE VISIBLE WHEN STACKED





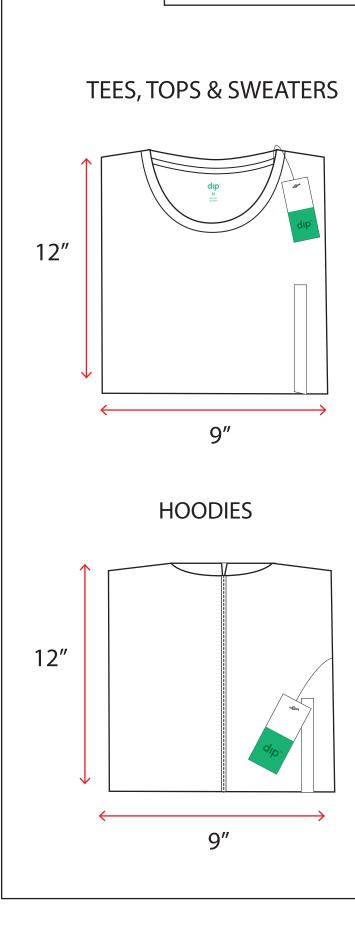
FOLDED DIMENSIONS-TODDLER & KIDS







FOLDED DIMENSIONS- ADULTS

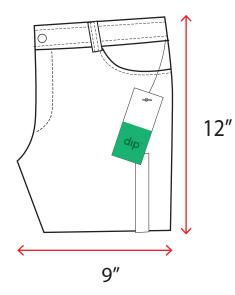




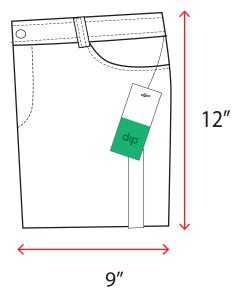
FOLDED DIMENSIONS- ADULTS

JEANS & PANTS

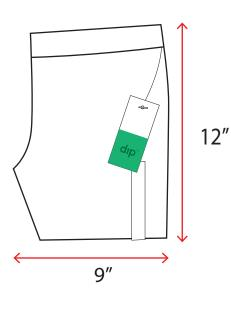
RISE OUT

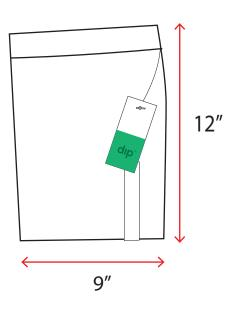


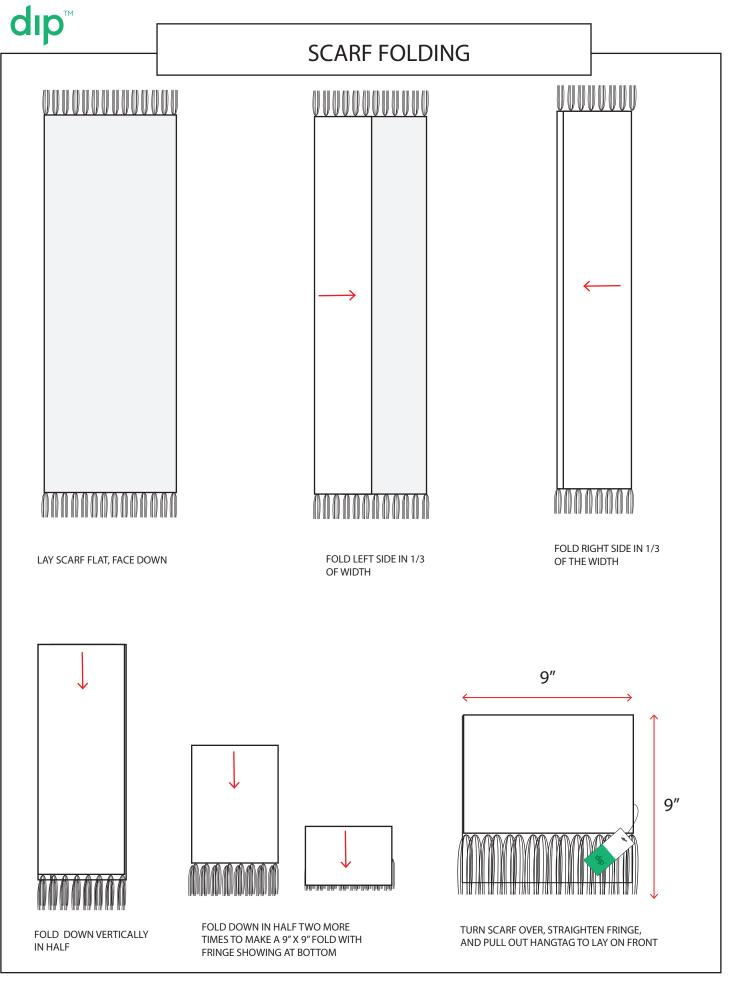
RISE FOLDED IN

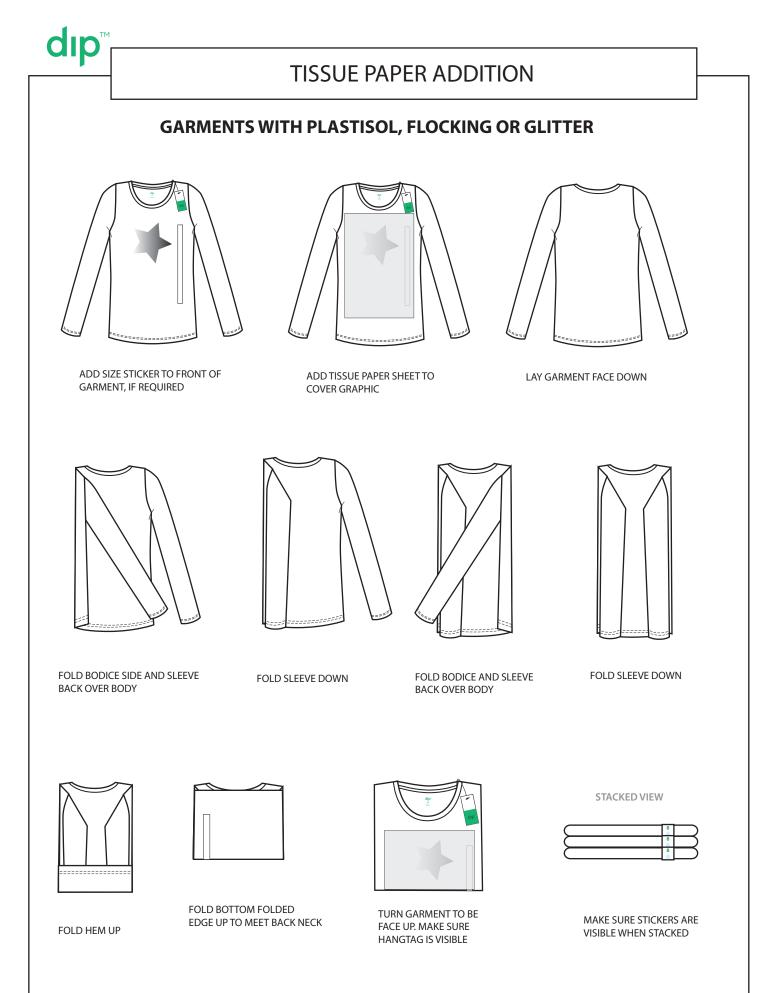


LEGGINGS










PRE-PACK/STORE PACK POLYBAGS

IT IS REQUIRED TO ADD THE BELOW WARNING INFORMATION IN A CLEAR, DISTINCT AND CONSPICUOUS COLOR, LAYOUT AND CONTRAST. THE WARNING SHALL BE ON THE BAG OR ON LABEL SECURELY ATTACHED TO THE BAG. THE WARNING LABEL SHALL BE REPEATED EVERY 18" ON THE PLASTIC BAG.

WARNING

To avoid danger of suffocation, keep this plastic bag away from babies and children. Do not use this bag in cribs, beds, carriage, or playpens. This bag is not a toy.



THE MINIMUM SIZE TYPE VARIES BASED ON THE SIZE OF THE PLASTIC BAG AS INDICATED BELOW. THE FOLLOWING SATISFIES ALL STATE AND LOCAL REQUIREMENTS EXCEPT FOR GERING, NE WHICH REQUIRES 1/4" IN TYPE SIZE. TOTAL LENGTH AND WIDTH OF BAG COMBINDED.

BAG SIZE	MINIMUM TYPE SIZE
<25″	10 POINT
25" TO 39"	14 POINT
40" TO 59"	18 POINT
60" OR OVER	24 POINT

PLEASE NOTE: PRE-PACKS/STORE PACKS ARE ONLY NEEDED FOR VERY LIGHTWEIGHT GARMENTS WHERE THE PRE-PACK WEIGHT PLUS CARTON WEIGHT WILL BE LESS THANK 2 LBS

THE NUMBER OF GARMENTS TO BE IN EACH PRE-PACK IS GIVEN TO YOU BY FRED MEYER

